

COMPACT ENCLOSURE CS



Ergonomic design and solid construction are the key features of the CS enclosure, providing the possibility to fit standard ETA system accessories as well as offering a large cable entry access for simple cable installation.

COMPACT ENCLOSURE CS SINGLE DOOR



COMPACT ENCLOSURE CS SINGLE DOOR

CHARACTERISTICS

- enclosure: sheet steel 1.5mm
- door: sheet steel 1.5mm (for W=800 sheet steel 2mm)
- mounting panel: sendzimir sheet steel 2.5mm

FINISH

Epoxy polyester powder coating. Enclosure and door: RAL 7035 (light grey) textured finish.

DELIVERY

Δ TÜV

Enclosure with one door, right hand door hinge (may be changed to the opposite side), mounting panel, bottom with adjustable cable entry, two sendzimir profiles fixed on the door, espagnolette 3-point locking system.

CONFORMITY AND APPROVAL (APPROVAL PENDING)

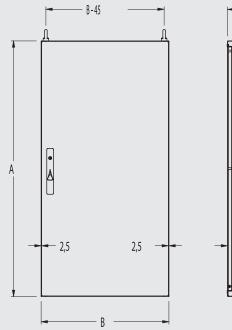


PROTECTION RATINGS

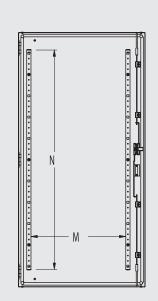
- IP 55, IK 10 according to IEC EN62208

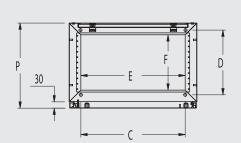
🐑) RINA

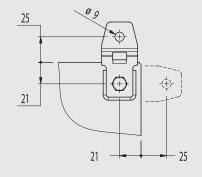
- Type 12 according to UL508A














DIMENSIONAL SPECIFICATIONS										
CODE	DIM. RANGE/CABINET DIM.			PLATE DIM.		OTHER DIMENSIONS				
CS	В	А	Р	L	н	E	F	М	Ν	
CS61240	600	1200	400	518	1150	260	490	1030	445	
CS61430	600	1400	300	518	1350	160	490	1230	445	
CS61440	600	1400	400	518	1350	260	490	1230	445	
CS61240	800	1200	400	718	1150	260	690	1030	645	
CS61430	800	1400	300	718	1350	160	690	1230	645	
CS61440	800	1400	400	718	1350	260	690	1230	645	

COMPACT ENCLOSURE CS SINGLE DOOR 40

COMPACT ENCLOSURE CS DOUBLE DOOR



COMPACT ENCLOSURE CS DOUBLE DOOR

CHARACTERISTICS

- enclosure: sheet steel 1.5mm
- door: sheet steel 1.5mm
- mounting panel: sendzimir sheet steel 2.5mm

FINISH

Epoxy polyester powder coating. Enclosure and door: RAL 7035 (light grey) textured finish.

DELIVERY

Enclosure with two doors, two sendzimir profiles fixed on the door, mounting panel, bottom with adjustable cable entry, espagnolette 3-point locking system.

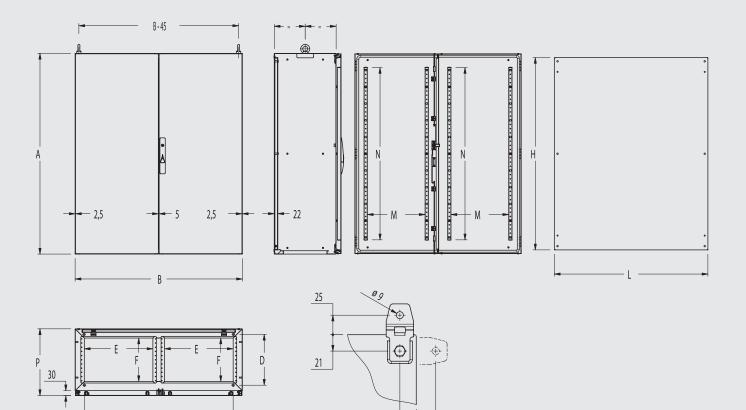
Conformity and Approval (Approval Pending)



CUL)US LISTED UL)US LISTED

PROTECTION RATINGS

- IP 55, IK 10 according to IEC EN62208
- Type 12 according to UL508A



DIMENSIONAL SPECIFICATIONS												
CODE	DIM. R	DIM. RANGE/CABINET DIM.			PLATE DIM.		OTHER DIMENSIONS					
CS	В	А	Р	L	Н	E	F	M	Ν			
CS101240	1000	1200	400	918	1150	260	410	1030	345			
CS101430	1000	1400	300	918	1350	160	410	1230	345			
CS101440	1000	1400	400	918	1350	260	410	1230	345			
CS121240	1200	1200	400	1118	1150	260	510	1030	445			
CS121430	1200	1400	300	1118	1350	160	510	1230	445			
CS121440	1200	1400	400	1118	1350	260	510	1230	445			

21

25

С

